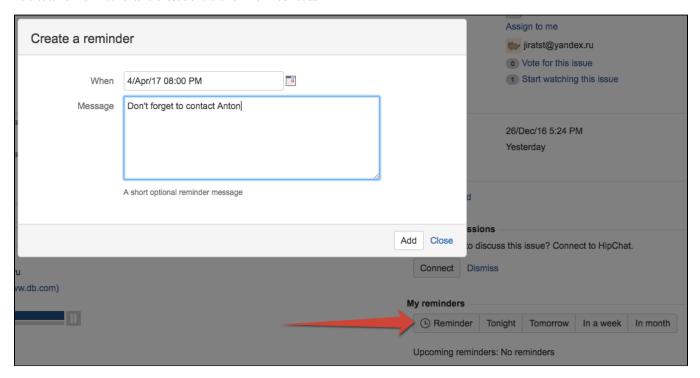
Reminder for Jira 1.2.4 Home

Add-on allows you to set your own reminders to any JIRA issue you want. Reminder is the e-mail sent to user who created reminder in the issue.

To create new reminder enter the issue and click on 'Reminder' button:

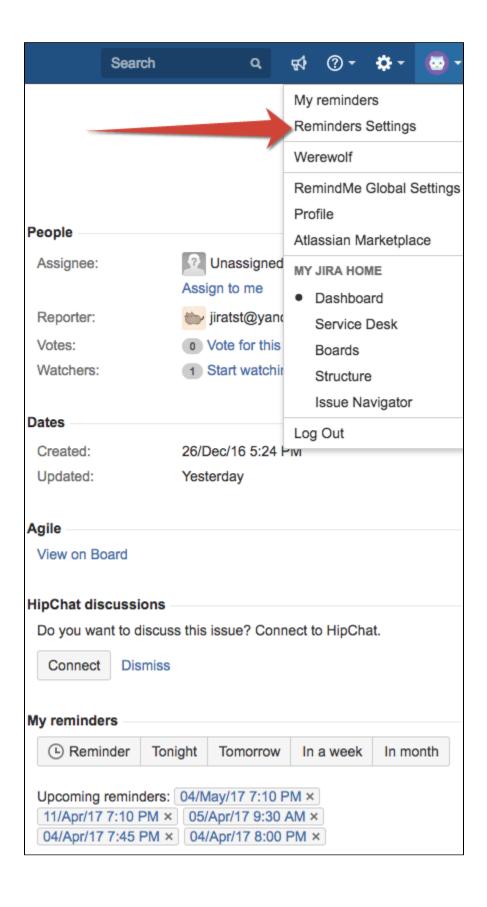


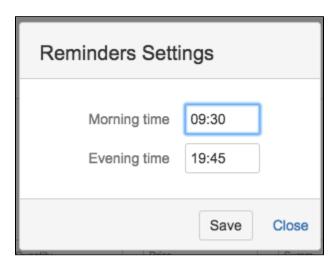
Select a date and time, the message is optional.

You can use 'Tonight', 'Tomorrow', 'In a week', 'In month' to create quick reminders without messages.

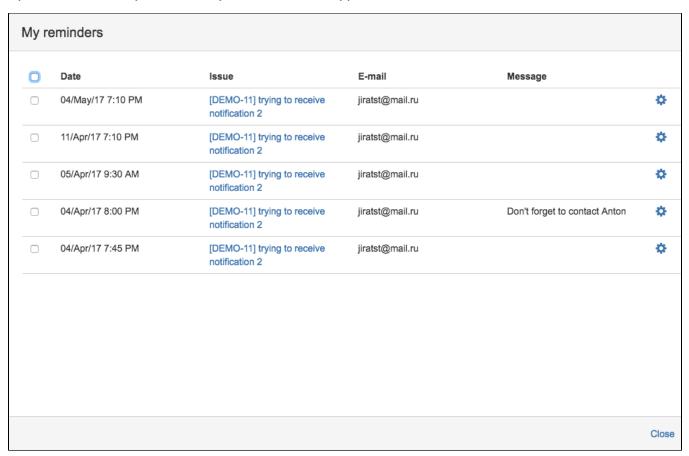
'In a week' adds 7 days to current date and time, 'In month' adds 1 month, the time stays the same as current moment.

'Tonight' and 'Tomorrow' time are configured in Reminders Settings menu under your avatar (Morning time for tomorrow and Evening time for tonight):





'My Reminders' menu under your avatar shows you all reminders created by you.



You can remove reminders by clicking on the cog button.

If you are JIRA administrator you can see all users reminders in Reminders administration menu:

	Date	Issue	E-mail	Message	
	05/апр/17 7:13 РМ	[DEMO-20] i create issue from customer portal	anna@anna	Conference call!	*
	07/апр/17 7:14 РМ	[DEMO-101] feedback url on chanel off	anna@anna		*
	04/Apr/17 8:00 PM	[DEMO-11] trying to receive notification 2	jiratst@mail.ru	Don't forget to contact Anton	•
	04/Apr/17 7:45 PM	[DEMO-11] trying to receive notification 2	jiratst@mail.ru		٠
	05/Apr/17 9:30 AM	[DEMO-11] trying to receive notification 2	jiratst@mail.ru		٠
	11/Apr/17 7:10 PM	[DEMO-11] trying to receive notification 2	jiratst@mail.ru		٠
)	04/May/17 7:10 PM	[DEMO-11] trying to receive notification 2	jiratst@mail.ru		٠
)	06/Apr/17 7:20 PM	[DEMO-306] New contact with e-mail	volodgel@yandex.ru		•

Administrator can remove reminders by clicking on the cog button.